

CANCER PREVALENCE TRENDS IN SWITZERLAND: 2000 – 2020

Matthias Lorez¹, Kerri Clough-Gorr² and the NICER Working Group³

¹ Foundation National Institute for Cancer Epidemiology and Registration (NICER), Zurich, Switzerland, [ml@nicer.org]. ² Institute of Social and Preventive Medicine, University of Bern, [kclough@ispm.unibe.ch]. ³ Andrea Bordoni, Ticino Cancer Registry, [andrea.bordoni@ti.ch]; Christine Bouchardy, Geneva Cancer Registry, [christine.bouchardymagnin@unige.ch]; Bertrand Camey, Fribourg Cancer Registry, [camey@liguessante-fr.ch]; Silvia Dehler, Cancer Registry of Zurich-Zug, [silvia.dehler@usz.ch]; Silvia Ess, Cancer Registry of St. Gallen-Appenzell and Grison-Glarus, [silvia.ess@kssg.ch]; Harald Frick, Cancer Registry of Grison-Glarus, [harald.frick@ksgr.ch]; Gernot Jundt, Cancer Registry of Baselstadt-Basel Landschaft, [gernot.jundt@unibas.ch]; Isabelle Konzelmann, Valais Cancer Registry, [isabelle.konzelmann@ichv.ch].

Background and Objectives

Cancer prevalence is defined as the number of persons who are alive at the index date and have previously been diagnosed with cancer. Short-term (≤5 years since diagnosis) and long-term (>5 years since diagnosis) cancer survivors are expected to increase as a result of rising incidence, declining mortality and population aging. These survivor groups have heterogeneous demands on the public health system: curative or palliative treatment as well as care due to adverse physical and psychosocial effects from their diagnosis and treatment. Adequate allocation of the limited health care resources to address this growing public health burden will depend on accurate quantification of these future demands.

Summary and Conclusion

 The number of prevalent persons diagnosed with cancer in Switzerland has increased annually by 2.1% (<2 years since diagnosis), 3.2% (2-5 years) and 5.3% (>5 years) for both sexes combined and index years 2000-2010. (Fig. 1)

Data and Methods

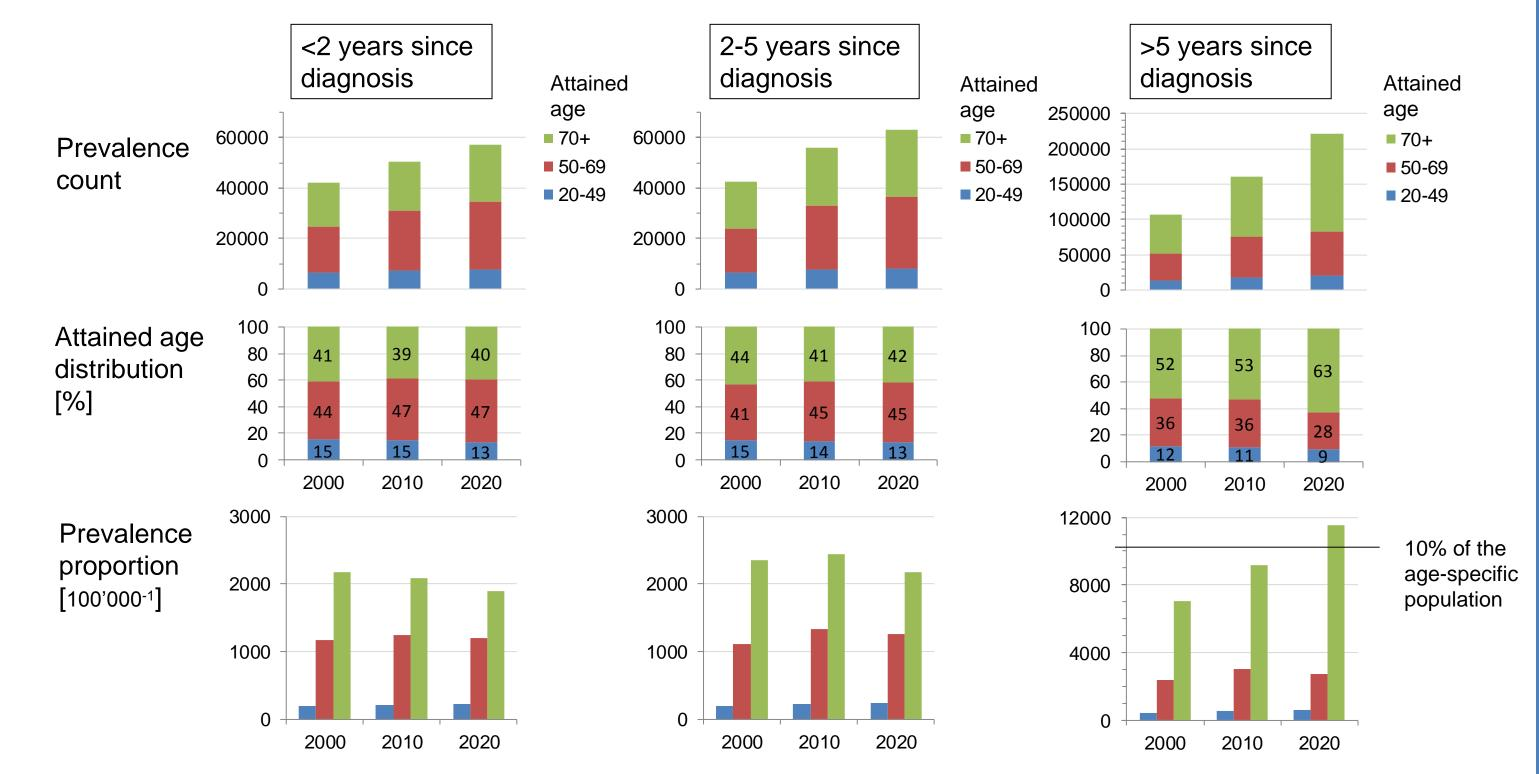
Data was extracted from the National Cancer Dataset managed by NICER for the purpose of national cancer monitoring in Switzerland. The first occurring primary malignant cancer diagnoses per person in the twelve Swiss cantons providing vital status follow-up until the end of 2010 (ZH, GL, FR, BS, BL, AR, AI, SG, GR, TI, VS, GE) were selected.

Limited-duration prevalence for diagnoses until ≤10 years before index-dates 2000 to 2010 was derived using the counting method including a correction for cases lost to follow-up. Expected limited-duration prevalence for index-dates 2011 to 2020 was estimated by predicting future incidence [1] based on past trends and official scenarios of population growth, predicting future survival by period analysis [2], and combining incidence and survival using the method of Ref. [3]. Complete prevalence is the number of persons alive at index-date who had been diagnosed with cancer, no matter how long ago that diagnosis was. Complete prevalence was estimated using Age-Period-Cohort models implemented in the MIAMOD software [4].

Prevalence was analyzed by time since diagnosis, attained age at index date, sex, Swiss language-region and six cancer categories (all sites combined except nonmelanotic skin cancer, colorectal, lung, melanoma, breast and prostate). Findings were extrapolated for

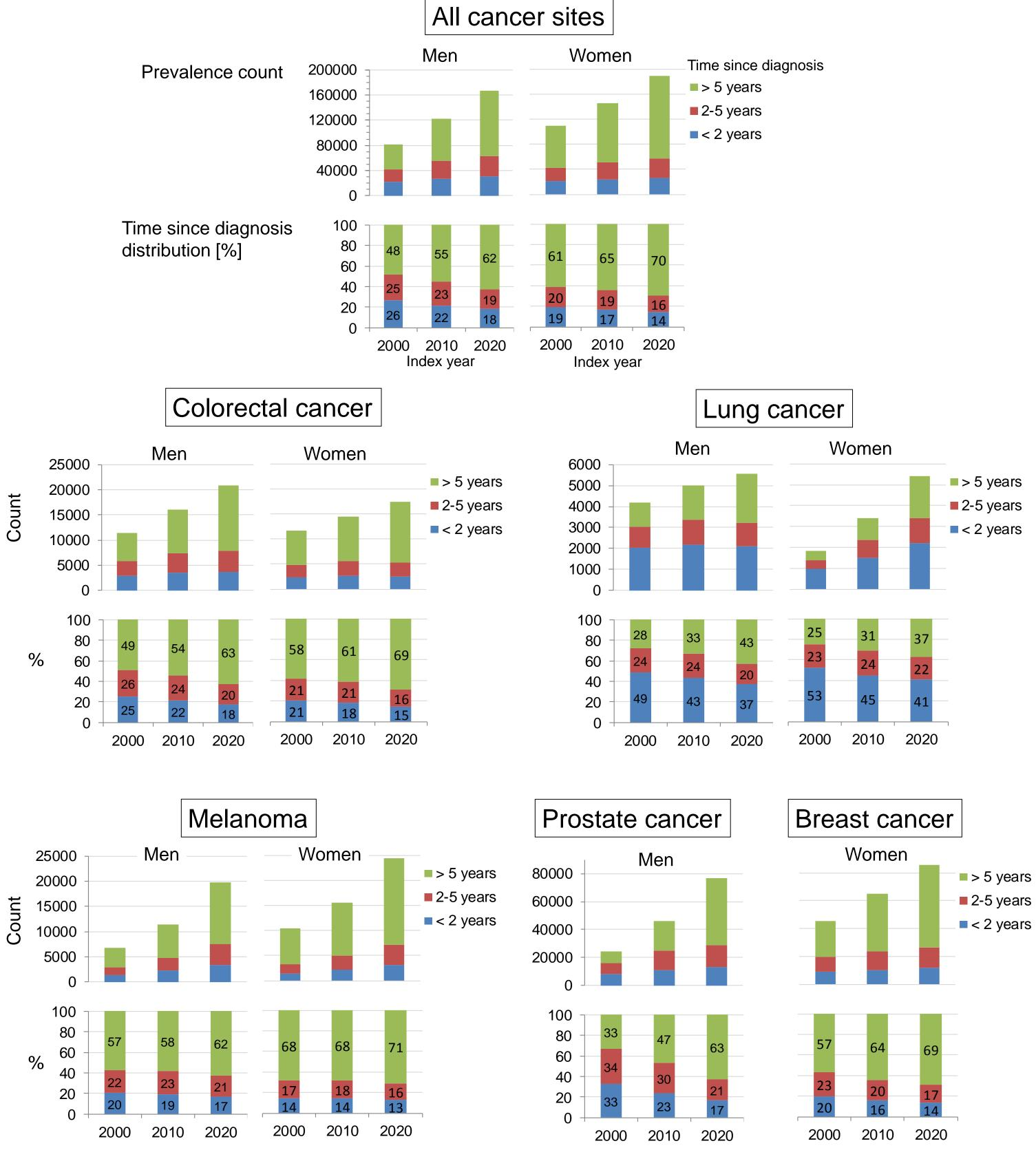
- 9% of the Swiss population aged 70+ were long-term cancer survivors in the index year 2010. For 2020, the proportion is expected to rise to almost 12%. (Fig 2)
- Cancer survivors form a larger proportion of the population in the French/Italian- as compared with the German-speaking part of Switzerland. (Fig 3)
- The expected rise in the numbers of cancer survivors is in itself a very positive development. It will present a challenge, on the other hand, to secure adequate services and high quality care for growing numbers of short-term and particularly longterm cancer survivors. Demands for treatment of subsequent disabilities, screening for recurrences and second primary cancers, and for long-term counselling and support will increase.

Fig 2: Age-specific trends for all cancers and sexes combined.



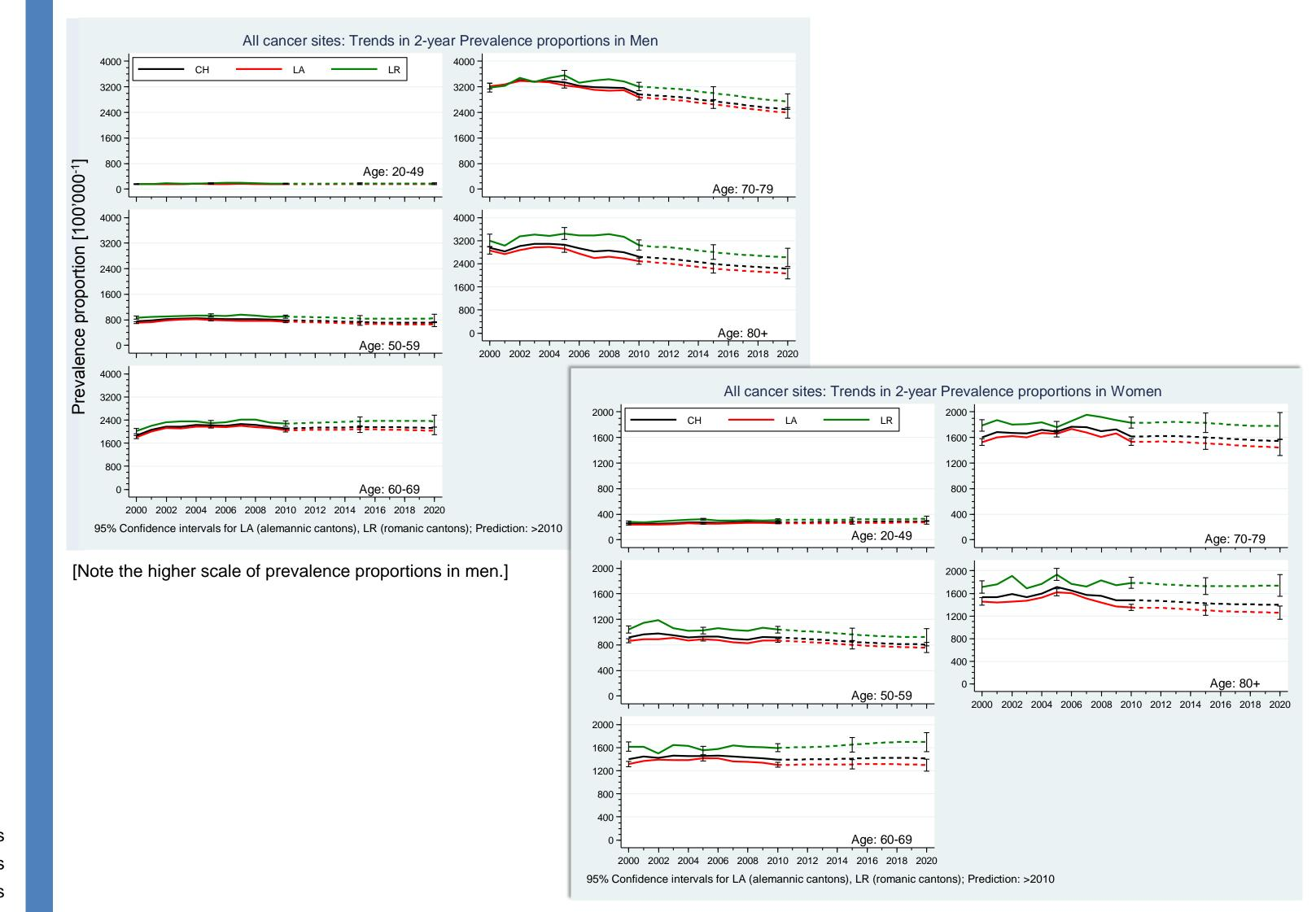
whole Switzerland.

Fig 1: Crude trends by cancer, sex and time since diagnosis .



• The age-distribution for short-term survivors (≤5 years since diagnosis) is expected to remain relatively stable, whereas long-term survivors will be of increasing higher age.

Fig 3: Trends by sex, attained age and language region



- Prevalence counts and time since diagnosis distributions represent quantitative and qualitative (curative/palliative treatment vs post-treatment care) aspects of the cancer burden.
- We estimate that in 2020, the number of persons alive and having received a diagnosis of cancer is 1/3 higher compared to 2010.
- The fastest growing sector of the prevalent population are long-term survivors (>5 years since diagnosis), most notably in prostate cancer.
- Trends were similar in men and women.

 Higher 2-year limited duration prevalence proportions were found in the French/Italian part of Switzerland (LR) for all cancer sites combined (shown here), but also for colorectal, lung and female breast cancer. The pattern was reversed for melanoma and prostate cancer. Findings for other times since diagnosis were similar.

<u>References</u>

- 1. Hakulinen and Dyba (1994). Precision of incidence predictions based on Poisson distributed observations. Stat Med 13, 1513-23.
- 2. Talbäck M, Rosen M, Stenbeck M and Dickman PW (2004). Cancer patient survival in Sweden at the beginning of the third millennium predictions using period analysis. *Cancer Causes and Control* **15**, 967-976.
- 3. Pisani P, Bray F and Parkin M (2002). Estimates of the World-wide prevalence of cancer for 25 sites in the adult population. Int. J. Cancer 97, 72-81.
- 4. Verdecchia, De Angelis and Capocaccia (2002). Estimation and projections of cancer prevalence from cancer registry data. Statist. Med. 21, 3511-3526.